

Bedwell Hall, Bedwell Park, Cucumber Lane, Essendon, AL9 6GJ

Bedwell Park is situated in the charming village of Essendon with a village church and inn. This first floor apartment benefits from a master bedroom with terrace giving beautiful countryside views and a gallery overlooking the main reception room.

- This is a Grade II listed building which is 1 mews house, and 10 apartments. This is a rural retreat set within the heart of The London and Hatfield Golf Club.
- This magnificent apartment comprises of a spacious reception with gallery mezzanine space for a study or further sitting room. An elegant communal reception hall with a seating area, a character staircase and a lift to all floors.
- The kitchen is spacious with a range of wall and base units, integrated dishwasher, fitted oven and hob completed with worktops and space for a dining table. The dining hall has access to the kitchen making an excellent space for entertaining.
- The principle bedroom is airy with a good range of built in wardrobes, door to the balcony and an en-suite bathroom with a shower cubicle, double basin and WC.
- Bedroom two has a choice of fitted wardrobes and en suite shower. There is a guest cloakroom, utility room, built in storage and coats cupboard.
- The drive from the road leads to the gated entrance and in 140 acres of grounds. There is allocated parking available and a garage en-bloc.
- There is a direct train service to London Kings Cross from Hatfield taking approximately 30 minutes. Junction 4 of the A1 is 2 miles away connecting to the M25.
- There is a varied range of schools in the district including Stormont School, Lochinver School, Queenswood, Manor Lodge School, Sherradswood, Haberdasher's, Aske's, St Columba's College, St Albans, High School for girls, St Albans School, Haileybury, Imperial Service College and Aldenhamian.

























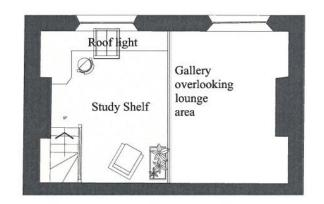


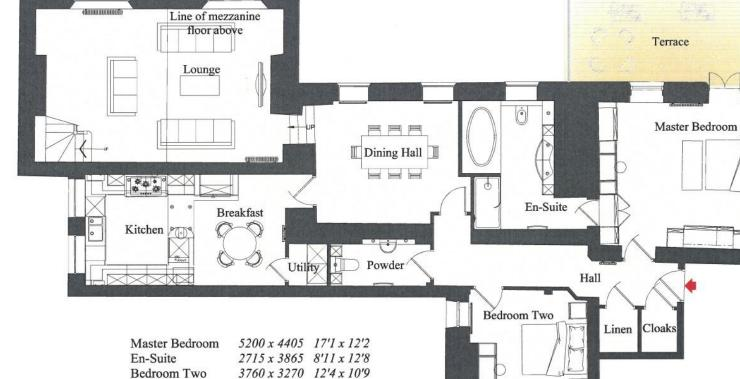


En-Suite

Cloaks

Linen





3570 x 1420 11'9 x 4'8

1235 x 1030 4'1 x 3'5

1120 x 1295 3'8 x 4'3

En-Suite

FIRST FLOOR (Not to Scale)

 Lounge
 7450 x 4635
 24'5 x 15'2

 Study Shelf
 3800 x 4580
 12'6 x 15'0

 Dining Hall
 3660 x 4300 (min)
 12'0 x 14'1

 Kitchen/Breakfast
 5985 x 3220
 19'8 x 10'7

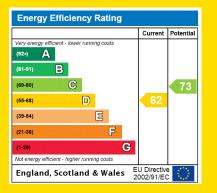
 Utility
 1120 x 1220
 3'8 x 4'0

 Powder
 1215 (min) x 2850
 4'0 x 9'4

STATONS

www.statons.com





Council Tax - G
Local Authority – Welwyn
& Hatfield

STATONS HADLEY WOOD

10 CRESCENT WEST
HADLEY WOOD
HERTS
EN4 0EJ
020 8440 9797
hadley@statons.com

